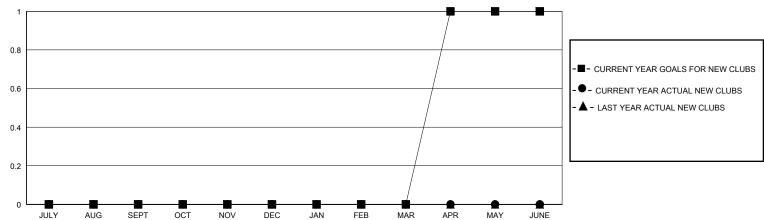
MONTHLY MEMBERSHIP PROGRESS REPORT

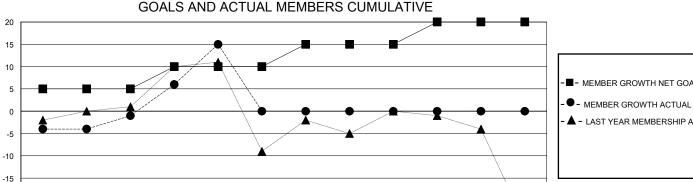
District 11 E2

LOCATION MICHIGAN GMT: **GMT CA**

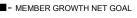
•							• • • • • • • • • • • • • • • • • • • •	
	Club	s		Members				
	RESULTS FOR	R 2023-2024		RESULTS FOR 2023-2024				
QUARTER	NEW CLUB GOAL	NEW CLUBS	DROPPED CLUBS	QUARTER MEMI	BER GROWTH NET GOAL	MEMBER GROWTH ACTUAL	DROPPED MEMBERS ACTUAL (including transfers)	
JULY/AUG/SEPT	0	0	0	JULY/AUG/SEPT	5	16	17	
OCT/NOV/DEC	0	0	0	OCT/NOV/DEC	5	18	2	
JAN/FEB/MAR	0	0	0	JAN/FEB/MAR	5	0	0	
APR/MAY/JUNE	1	0	0	APR/MAY/JUNE	5	0	0	







JAN



Results as of: 11/30/2023

- LAST YEAR MEMBERSHIP ACTUAL

DROPPED CLUBS: 0		12 CLUBS OF 26 ADDED 1 OR MORE NEW MEMBERS	GENDER DISTRIBUTION MALE 456 (66.38%) FEMALE 231 (33.62%)		
DROPPED MEMBERS			FEMALE	231 (33.0270)	
DECEASED	5	CLICK HERE FOR CUMULATIVE	TOTAL FAMILY UNIT MEMBERS		92
CLUB CANCELLED 0		MEMBERSHIP DATA	FAMILY MEMBERS BAYING HALF		46
OTHER	14		FAMILY MEMBERS PAYING HALF DUES		40
TOTAL	19				

FFR

MAR

APR

MAY

JUNE

-20

JULY

AUG

SEPT

OCT

NOV

DEC